## **Trusted Productivity**

## Wireless Connectivity

The T-series is integrated with Wi-Fi and Wi-Fi Direct, making it convenient to print right from smart devices from anywhere in the office. The Wi-Fi Direct function acts as an access point, allowing devices to connect directly to the printer without a router. Additionally, the T-series printers come equipped to allow direct wireless printing from any Apple devices through Apple AirPrint\*, without the need for any additional drivers.

\*Apple AirPrint is a trademark of Apple Inc.



## **Epson Cloud Solution PORT**

Epson Cloud Solution PORT is a cloud-based solution for Epson end users. This software provides users with the status of the connected printer and alerts for troubleshooting if required. The Production Monitor allows users to visualise printer operational status, track usage and print job cost, conveniently from their PC or smart devices.



## High Capacity 700ml Ink Cartridge

Next-generation UltraChrome XD2 pigment inks deliver durable, vibrant prints with brilliant color and crisp lines. Available in a larger 700ml cartridge size\* for an uninterrupted printing with minimum downtime.



5435 | SC-T5430M

Consumables & Options											
Model	Size	Order Code	SC-T3435/SC-T5435	SC-T5430M	Options	SC-T3435	SC-1				
Black Ink Cartridge	110ml	C13T41Q500	•	•	Roll Feed Spinder (24")						
Cyan Ink Cartridge	110ml	C13T41Q200	•	•	C12C933281						
Magenta Ink Cartridge	110ml	C13T41Q300	•	•	Roll Feed Spinder (36") C12C933301						
Yellow Ink Cartridge	110ml	C13T41Q400	•	•							
Black Ink Cartridge	350ml	C13T41D500	•	•							
Cyan Ink Cartridge	350ml	C13T41D200	•	•							
Magenta Ink Cartridge	350ml	C13T41D300	•	•	Others Maintenance Box		C13T69				
Yellow Ink Cartridge	350ml	C13T41D400	•	•	Auto Cutter Spare Blade		C1359				
Black Ink Cartridge	700ml	C13T41C500	•		Borderless Replacement Pa	d Kit	C13S40				
Cyan Ink Cartridge	700ml	C13T41C200	•								
Magenta Ink Cartridge	700ml	C13T41C300	•								
Yellow Ink Cartridge	700ml	C13T41C400	•								

#### **SPECIFICATIONS**

Model Name	SC-T3435	SC-T5435	SC-T5430M				
Printer Width	24"	36"					
Print Technology Print Head	PrecisionCore TFP Printhea	d					
Nozzle Configuration							
Maximum Resolution	3,200 nozzles (800 nozzles x 4 channels x 1head)  2,400 x 1,200 dpi						
Minimum Ink Droplet Volume							
Line Accuracy	4.0 pl ±0.1% or ±0.26 mm						
Minimum Line Width	0.07 mm <sup>*1</sup> (0.02 mm <sup>*2</sup> )						
Print Speed							
POP	24 sec (A1)	36 sec (A0)	-				
AD (A1)	25 sec	22 sec	22 sec				
nk System	Lilland Changer and VDQ Discourse Lilland	_1.					
nk Type Colours	UltraChrome XD2 Pigment I Cyan, Magenta, Yellow, Bla						
aper Handling							
laximum Roll Diameter / Weight	2/3" Core, Max. 170 mm/8k	g 2/3" Core, Max. 170 mm	n/12kg				
aper Width	Roll: 254 mm to 610 mm Roll: 254 mm to 914 mm						
	Cutsheet: 210 mm to 610 m	14 mm					
ledia Type	Inkjet Coated Paper, Tracing						
ide Margin	Roll Paper: 3 mm (Borderless: 0 mm) Cut Sheet: 3 mm (Top) / 20 mm (Bottom) / 3 mm (Left/Right)						
	[Borderless: 3 mm (Top) / 20	nim (Bottom) / 3 mm (Left/Rig ) mm (Bottom) / 0 mm (Left/R	gni) Right)]				
ledia Thickness	[Borderless: 3 mm (Top) / 20 mm (Bottom) / 0 mm (Left/Right)]  Roll: 0.08 mm to 0.3 mm / Cutsheet: 0.08 mm to 0.3 mm						
orderless Print	Yes						
onnectivity							
nterface	USB 3.0, Ethernet (100BASE-TX /1000BASE-T), Wi-Fi (IEEE802.11b/g/n)						
/i-Fi Direct	Wi-Fi Direct (Simple AP)						
SB Direct ontrol Panel	Yes 4.3" Touch Screen						
rinter Languages	4.3" Touch Screen ESC/P raster HP-GL/2, HP RTL "3						
canner Integration	Document Scanner Built-In Scanner						
	Business Inkjet Printers WF-R8591, WF-C869R, WF-C WF-C17590, WF-C20590, WF WF-C21000, WF-M20590	Light Source: Dual LED Optical Resolution: 600dpi Scan Speed (200dpi): 4.5 ips (Colour) / 7.5 ips (Mor Maximum Scan Length: 30.5 Copy Scaling: 25 to 400% Maximum Copies: 99 Media Thickness: 0.9 mm					
	100		Thickness: 0.8 mm				
emory oftware Information	1GB		1 GB + 8GB *4				
upported OS	Windows XP SP3 or later / Vista / 7 / 8 / 8.1 / 10, Windows Server 2003 / 2008 / 2012 / 2016 / 2019, Mac OS X 10.6.8 or later						
rinter Management Tools	Epson Edge Dashboard, LFP Accounting Tool, Epson Device Admin,						
	Epson Cloud Solution PORT						
lectrical Specifications	AC 100 240V 50/60U- 0.0	۸					
lated Voltage / Frequency / Current lower Consumption	AC 100-240V, 50/60Hz, 2.8/ Operating: Approx. 34W	Operating: Approx. 38W	Operating: Approx. 38W				
Swer Consumption	Ready: Approx. 13W Sleep: Approx. 1.3W Power Off: Approx. 0.25W	Ready: Approx. 13W Sleep: Approx. 1.3W Power Off: Approx. 0.25W	Ready: Approx. 13W Sleep: Approx. 1.6W Power Off: Approx. 0.25W				
invironmental Conditions emperature	Operating: 10°C - 35°C, Storage: -20°C - 40°C						
umidity	Operating: 20 - 80% (No Condensation), Storage: 5 - 85% (No Condensation)						
ound Pressure	Operating: Approx. 49dB(A) Sleep: Approx. 32dB(A)	Operating: Approx. 50dB(A) Sleep: Approx. 32dB(A)					
ound Power	Operating: Approx. 7.5B(A)		Operating: Approx. 7.5B(A)				
rinter Dimensions and Weight (Witho imensions With Stand (W x D x H)	ut Ink) 1,080 x 750 x 1,060 mm	1,385 x 750 x 1,070 mm	1,385 x 966 x 1,070 mm				
/eight With Stand	64 kg	76 kg	89 kg				
/hat's In The Box	Printer, Printer Stand, Initial Ink Cartridge, AC Power Cable, Setup Guide, Software CD-Rom, Maintenance Box						
	To a sum of the sum of						

Ahmedabad - 3314 8500/01, Chennai - 3967 7500, Ernakulam - 4012 315, Coimbatore - 98942 19200, Kolkata - 4603 4729, 12th Floor, The Millenia, Tower A, No.1, Murphy Road, Ulsoor, Bangalore - 560 008. Mumbai - 3079 8200, New Delhi - 4107 3101, Pune - 3028 6000/05, Hyderabad - 4857 0032, Jaipur - 0141 4923119 Tel: 080-4566 5000 | Fax: 080-4566 5005

#### CONTACT EPSON TODAY! EMAIL: vasu@eid.epson.co.in


SOUTH Alok Singh 098405 03210, Gopala Krishna 079751 85505, Devakumar 073309 11109 NORTH Akhtar Imam 099101 08780, Ashutosh Kumar 098153 94550, Sudhir Kumar 093898 35156, Munandra Singh 73034 19414 EAST Sourov Kumar 98746 72616, Subhadeep Guha 90731 57783 WEST Pratik S Mhasawade 95619 73709, Hitesh Wadekar 97250 18025.



EPSON INDIA PVT. LTD.

pson Helpline: For product info or service - 1800 425 0011 For service - 1800 123 001 600 or 1860 3000 1600 (9AM - 6PM) (Mon - Sat) nsions and Weight


SureColor SC-T3435 eight: 64kg (without ink cartridges)



eColor SC-T5435 leight: 76kg (without ink cartridges)



eColor SC-T5430M



pson Singapore Pte Ltd. All Rights Reserve

Information correct at time of printing Printed December 2021

www.epson.co.in

Ability to print A1 printouts in up to 22 seconds with accurate and sharp lines.

Compact and User-Friendly Design Sleek and minimally designed, catering to tight spaces.

**Trusted Productivity** 



## Take your plans to a bigger scale with the Epson T-Series technical printers.

The T-Series printers enhances your ideas by showcasing them in a big way with stand-out performance, impeccable precision, and exceptional engineering. Devised for precision and reliability, the printer comes with the PrecisionCore printheads and UltraChrome XD2 ink, now with bigger ink capacity\*, to help businesses go big on their plans.

GO BIG on the details and find out more from our printing experts.



**Impeccable Print Quality** 

Print from anywhere in the office via your smart devices with the built-in Wi-Fi.

\*For SC-T3435 and SC-T5435 only.

For precision right down to the finest details, the SureColor T-series printers helps you achieve exceptional results. With the breakthrough PrecisionCore printheads and the next-generation UltraChrome XD2 pigment ink, deliver durable, vibrant prints with crisp line accuracy at an outstanding speed. Impress with prints that are consistently fast, precise and reliable.



**Outstanding Quality** 

With an improved formulation that works especially

tracing paper, the UltraChrome XD2 uses pigment ink

for CMYK to provide quality, and to deliver accurate and sharp line printing that is suitable for vector

images or luster data. The all-pigment UltraChrome

resistant, allowing it to better withstand harsh

weather conditions compared to dye-inks.

XD2 ink achieves less bleed through and is also water

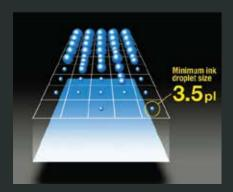
Pigment

well with plain paper and special media such as

## **PrecisionCore Printhead Technology**

Equipped with the next-generation PrecisionCore printhead technology that prolongs printhead longevity, the T-series delivers impeccable print speed, quality and reliability. Achieve remarkable print speeds that will print A1 printouts in 22 seconds\* – the fastest in speed among all Epson T-Series printers.

With Nozzle Verification Technology, monitor nozzle health and enjoy smooth printing without interruptions, automatically adjusting print quality, even during printing.



The PrecisionCore technology, as well as Variable Size Dot Technology, allow the ink droplets to be controlled to the finesse of 3.5 picolitres, ensuring precision in every print.

\*Print speed is based on the SC-T5435 and SC-T5430M.

# Compact, User-Friendly Design

## **Small Footprint**

Sleek and minimally designed, the T-series has a comfortable size that fits into tight work spaces effortlessly. At just 1080 x 750 x 1060mm, the SC-T3435 has a small footprint.

## **User Convenience In Mind**

Designed with the user in mind, the printer will hold on to print jobs until it is ready for collection, to prevent it from dropping to the ground.



# **User-friendly Features**\*

well as to operate the printers.

The printer enables easy handling by a single user. With the scanner being easily opened, it becomes hassle-free for maintenance, or to clear out jams.

\*For SC-T5430M only.

## **Control At Your Fingertips**

A 4.3 inch touch panel on the T-series gives you the convenience of an easy setup and a PC-less operation that just makes things extra efficient.

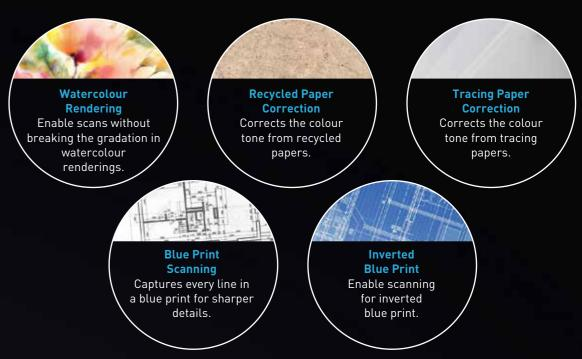


# Advanced Scanning Capabilities\*

### RGB Filters With Dual LEDs

In-built with RGB Filters and dual LEDs, the CIS Scanner on the SC-T5430M scans documents with greater clarity. Highlighter colours are clearly reflected, while wrinkle shadows are muted.


### Supports Various Scan Modes

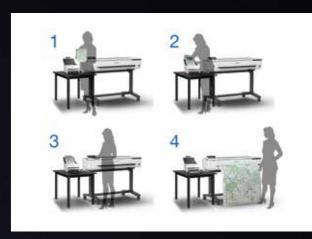


# **Enlarge Your Documents Seamlessly**

Scan and enlarge your printouts in just four easy steps without needing to connect to a computer. The SC-T5430M has an integrated large format scanner that can accommodate large originals for conversion to digital or hard copies.

Using compatible Epson business inkjet multifunction printers or business scanners\* for the SC-T3435 and SC-T5435, you can seamlessly enlarge documents at the touch of a button directly from the T-Series printers without the need of a computer.





\*Refer to spec sheet.